
Evaluation of Physiological Traits Expressed *in vitro* and Effects on Plant **Growth by Bacillus Endophytes** Jewel Galloway and Stephen Wright **Department of Biology, Middle Tennessee State University**



Introduction

- Synthetic chemicals, such as fertilizers and pesticides, reduce soil quality and often have detrimental effects on the environment, including increased greenhouse emissions.
- Plant growth-promoting rhizobacteria offer a potential sustainable alternative to enhance plant growth and protect against disease.
- These bacteria can increase growth by mobilizing nutrients, such as nitrogen and phosphorus, and inhibit pathogens by producing antimicrobial compounds.
- *Bacillus* species are an especially important group of rhizobacteria due to their spore-forming abilities.
- This study evaluated *B. atrophaeus* and *B. thuringiensis* for growth promotion on *Brassica rapa* as well as nitrogen fixation, siderophore production, and phosphate solubilization activities. Moreover, antagonistic effects against two soil-borne pathogens, Fusarium oxysporum and Agrobacterium tumefaciens, were evaluated for each species.

Objective

This study investigated the mechanisms used by *B. atrophaeus* and *B. thuringiensis* to promote plant growth and explored their potential as biofertilizers and biocontrol agents for application in agriculture.

Methods

Seeds of Brassica rapa were surface-sterilized, soaked in bacterial both, and grown under controlled greenhouse conditions in sterile soil. Dry mass and length were taken after four weeks

ANOVA was used to compare the effects of each bacterial treatment

Nitrogen fixation assay on GNFM agar, siderophore production assay on prepared O-CAS medium, phosphate solubilization assay on Pikovskaya's agar

The nitrogenase subunit gene, *nifH*, was amplified and ran on agarose gel to verify nitrogen fixation activity

Antagonistic activities against *F. oxysporum* and *A.* tumefaciens were evaluated on TSA



Results

Bacillus atrophaeus significantly increased the growth of B. rapa compared to the control. Moreover, B. atrophaeus was positive for the nitrogen fixation assay and inhibited both pathogens. *Bacillus thuringiensis* was only positive for siderophore production.

Figure 1A. Brassica rapa inoculated with Bacillus atrophaeus; more extensive growth is evident.

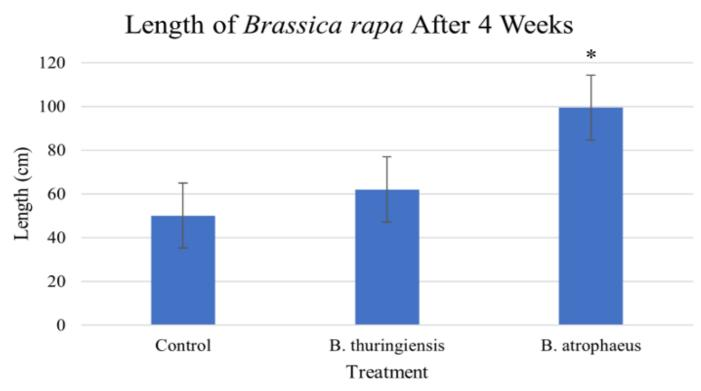


Figure 1B. Brassica rapa inoculated with Bacillus thuringiensis.

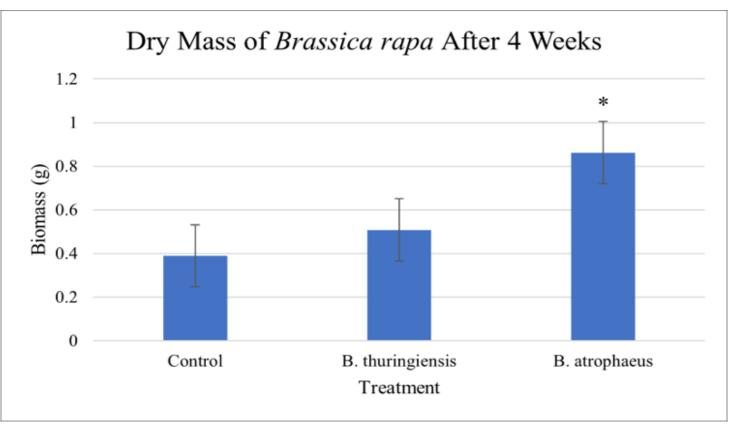




Figure 7. Bacillus atrophaeus on O-CAS medium. This was recorded as negative for siderophore production



Figure 9. Inhibition of Agrobacterium tumefaciens by B. atrophaeus. B. thuringiensis did not inhibit the pathogen. Bacillus *pumilus* was a positive control.

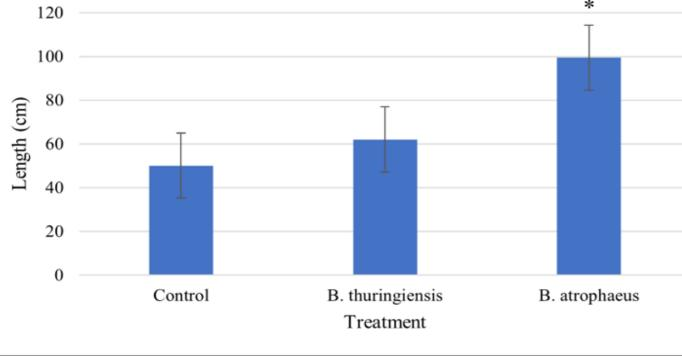


Figure 2. Average length of *Brassica rapa* control and treatment groups. Plants with *B. atrophaeus* showed a significant difference compared to control plants (P = 0.012), as indicated by asterisk (*).



Figure 4. Pikovskaya plate showing no phosphate solubilization for B. atrophaeus or B. thuringiensis. Serratia marcescens, at right, was the positive control.

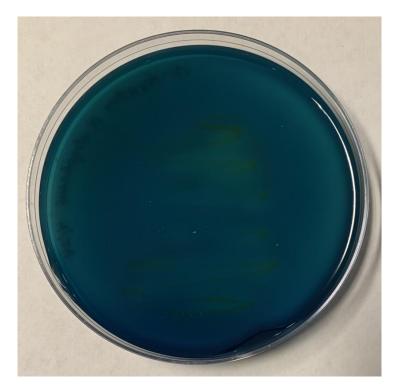


Figure 5. Bacillus atrophaeus cultured on GNFM agar. Dark blue indicates nitrogen fixation.

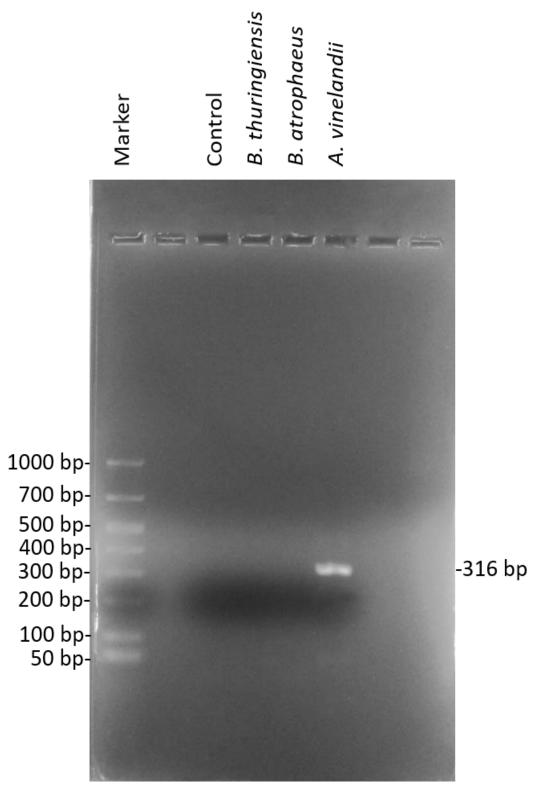


Figure 6. Agarose gel showing DNA fragment produced by PCR amplification of the *nifH* gene. Expected size of DNA fragment was 316 base pairs (bp). Sizes of the standard marker at left in bp.

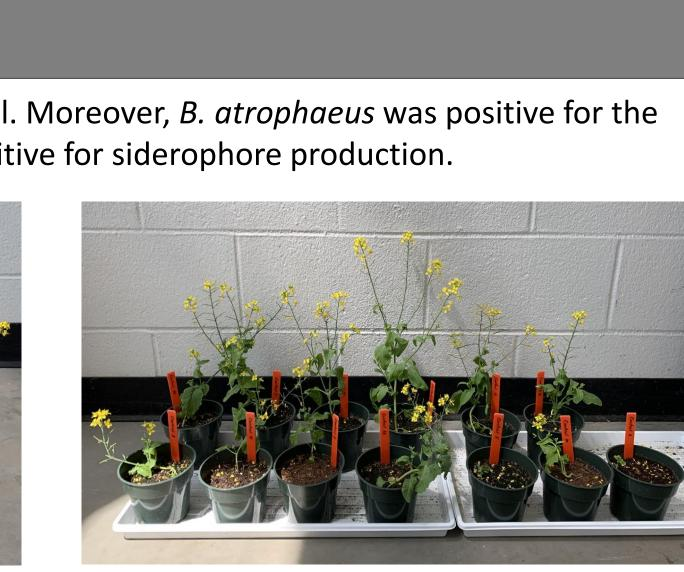


Figure 1C. Brassica rapa control treatment inoculated with Phosphate Buffered Saline.

Figure 3. Average above ground dry biomass of *Brassica rapa* control and treatment groups. Plants with *B. atrophaeus* showed a significant difference compared to control plants (*P* = 0.028), as indicated by asterisk (*).



Figure 8. Bacillus thuringiensis on O-CAS medium. This was recorded as positive for siderophore production.



Figure 10. Inhibition of *Fusarium* oxysporum by B. atrophaeus. B. thuringiensis did not inhibit the pathogen. Bacillus pumilus was a negative control.

- and Fusarium wilt.
- The nitrogen fixation assay did not clearly show whether *B*. thuringiensis had nitrogen fixation activity, but most closely resembled the negative control plate.
- *B. atrophaeus* was positive for nitrogen fixation but did not produce a *nifH* PCR product. This discrepancy may indicate that other genes are involved in nitrogen fixation.
- O-CAS medium indicated a positive result for *B. thuringiensis* while *B. atrophaeus* did not result in siderophore production.

- in *B. rapa*, possibly through nitrogen fixation. potentially be useful in agriculture for biocontrol. siderophore production and its effects on other plants.
- Bacillus atrophaeus has the potential to promote plant growth • As *B. atrophaeus* also exhibited antimicrobial activity, it could • *Bacillus thuringiensis* should be further studied for
- Further investigations in different ecological settings to evaluate plant-growth promotion potential are warranted.
- The combination of agrochemicals with these bacteria may reduce the degradative effects that synthetic chemicals often have on the environment.
- could also be beneficial

Literature Cited

crop plants and grasses. ISRN Agronomy. 2012:1-11 to plant-microbe interactions. PLoS One. 8(7):1-13. Cherif-Silini H, Silini A, Yahiaoui B, Ouzari I, Boudabous A. 2016. bacillus isolated from the wheat rhizosphere. Ann Microbiol 66(3):1-10.

Acknowledgements

This project was funded by an Undergraduate Research Experience and Creative Activity (URECA) grant



Discussion

• Results from the antimicrobial assays align with previous studies which identified *B. atrophaeus* as effectively inhibiting plant diseases caused by Fusarium species, such as root rot

Conclusions

• Inoculation of other endophytes along with *B. atrophaeus*

Khan Z, Guelich G, Phan H, Redman R, Doty S. 2012. Bacterial and yeast endophytes from poplar and willow promote growth in Carvalhais LC, Dennis PG, Fan B, Fedoseyenko D, Kierul K, Becker A, von Wiren N, Borriss R. 2013. Linking plant nutritional status Phylogenetic and plant-growth-promoting characteristics of